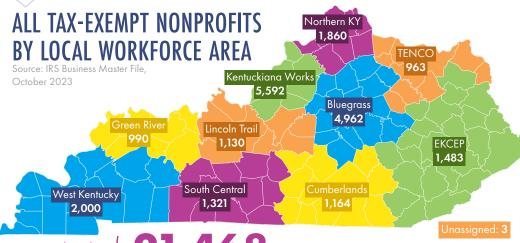
# Kentucky MORE CHARITY

## THE BIG PICTURE

All tax-exempt nonprofits



#### ALL TAX-EXEMPT NONPROFITS BY PRIMARY PURPOSE

	Primary Purpose	Number	% of Total	Revenue	% of Total
	Arts, Culture & Humanities	1,428	6.8%	\$304 M	1.0%
	Education	2,582	12.3%	\$3.2 B	10.7%
	Environment & Animals	821	3.9%	\$177 M	0.6%
	Health	1,294	6.2%	\$18.3 B	61.1%
	Human Services	5,415	25.9%	\$3 B	10.0%
	International, Foreign Affair	224	1.1%	\$27 M	0.1%
	Mutual/ Member Benefit	1,277	6.1%	\$343 M	1.1%
	Public/ Societal Benefit	3,586	17.1%	\$4.4 B	14.7%
	Religion Related	3,685	17.6%	\$148 M	0.5%
	Unknown/ Unclassified	604	2.9%	\$8 M	0.0%

Source: IRS Exempt Organization Business Master File with National Center for Charitable Statistics enhancements as of August 2022

total: **21,468** 

registered Kentucky nonprofits

## A CLOSER LOOK AT CHARITABLE NONPROFITS

501 (c)(3) Organizations Filing IRS Form 990 & 990-EZ





4,330

registered 501(c)(3) nonprofits with paid employees



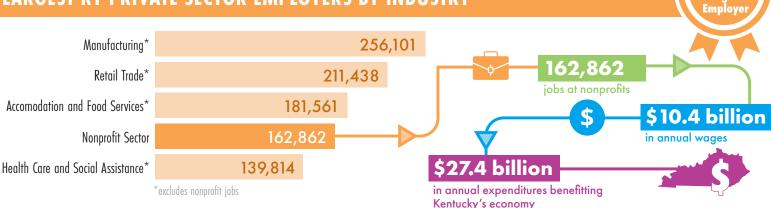


**25.2%** 

of post-secondary graduates were employed at a nonprofit at some point within 5 years of graduation

Source: IRS Exempt Organization Business Master File, October 2023, and Kentucky Center for Statistics, Labor Market Information Branch Quarterly Census of Employment and Wages, 2022

## LARGEST KY PRIVATE SECTOR EMPLOYERS BY INDUSTRY



## REVENUE SOURCES FOR CHARITABLE NONPROFITS

**TOTAL KENTUCKY REVENUE: \$30.5 billion** 



SMALL BUT MIGHTY

of nonprofits have annual budgets of less than \$500,000

of nonprofits have annual budgets of less than \$1 million

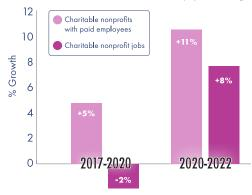
Source: IRS Business Master Files 2019-2022; IRS e-File and Revenue Transaction Files FY ending circa 2021, via DataLake Nonprofit Research Local Workforce Area: South Central Hart Green Edmonson Butler Organization Business Master, October 2023 and KY Center for Statistics, Labor Market Information Branch Quarterly Census of Employment and Wages 2022 Warren Barren Metcalfe 230 803 Logan 501(c)(3) Charitable Charitable nonprofits Jobs at nonprofits Allen Simpson with paid employees nonprofits Monroe 6.2% \$410 M S1.13 B 1,321 .3 B OF KY In annual wages In annual expenditures Total tax exempt In annual revenue

## THE SHIFTING LANDSCAPE FACING CHARITABLE NONPROFITS

benefitting Kentucky's

#### THE COVID-19 PANDEMIC ACCELERATED **GROWTH IN KENTUCKY CHARITABLE** NONPROFITS WITH PAID EMPLOYEES

Center for Statistics Labor Market Information Branch Quarterly Census of Employment and Wages



Kentucky Nonprofit Network, over 1,000 members strong, advances and strengthens Kentucky's nonprofit sector.

#### THREATS TO THE SECTOR:

economy

### overnment Contracting is Broken

- Failure to pay full costs
- Delayed agreements
- payments
- Nonprofits paying interest on loans to float government
- Workforce shortages
- Unsustainable business model
- · Waiting lists Closed programs
- Less workforce participation

nonprofits

Declines in Charitable Giving

Tax Cuts

> Fewer taxpayers eligible for tax incentives to donate to their favorite charities. Individual giving fell by 13.4% nationally Jobs Act (2018-2022) when adjusted for inflation.

nual Report on Philanthropy for the Year 2022, a publication Indiana University Lilly Family School of Philanthropy

blic Perception

of Americans think they or someone in their immediate family has been helped by a nonprofit.

hink About Philanthropy and Nonprofits, April 2023, Indiana University Lilly Family School of Philanthropy

Thank You. to our Sponsors:

TOYOTA KY

S AT&T

to our Data Partner:



#### **CHARITABLE** NONPROFITS:



**Improve Lives** 



**Are Economic Engines** 



**Attract Other Employers** & Industries



**Bring Americans Together** to Solve Problems



**Build & Strengthen Democracy** 



**Promote Civic Engagement** 

100% OF HE WORK OF NONPROFITS